### Foundations for Safety Leadership

#### **Student Handout**

## The Foundations for Safety Lead (FSL) course was developed collaboratively by





#### Center for Health, Work & Environment

colorado school of public health



©2019, CPWR-The Center for Construction Research and Training. All rights reserved. CPWR is the research and training arm of NABTU. Production of this document was supported by cooperative agreement OH 009762 from the National Institute for Occupational Safety and Health (NIOSH). The contents are solely the responsibility of the authors and do not necessarily represent the official views of NIOSH.

#### **TABLE OF CONTENTS**

Foundational Material	4
Safety Leadership Skills	7
LEADER Leads by Example	8
LEADER Engages and Empowers Team Members	9
LEADER Actively Listens and Practices 3-Way Communication	
LEADER DEvelops Team Members through Teaching, Coaching, and Feedback	12
LEADER Recognizes Team Members for a Job Well Done	
Applying Leadership Skills In Real World Scenarios	15
Leadership Skills and Action Checklist	17
1. Cover up!	18
2. It's too hot, too hot, too hot baby	19
3. To check or not to check	20
4. Gimme some space	21
5. The right tool for the right job	22
6. Do we have to??	23
7. Fritz takes a shortcut	24
Takeaways	25

#### **FOUNDATIONAL MATERIAL**

# Goal Introduce you to 5 critical safety leadership skills you can use to improve safety climate and safety outcomes on the job site.

#### Foundations for Safety Leadership

#### **Learning Objectives**

By the end of this module students will be able to:

- 1. Explain why safety leadership is important
- 2. Describe 5 skills of safety leaders
- 3. Discuss how to apply safety leadership skills on the job site

## Foundations for Safety Leadership Who are Safety Leaders? Foremen Experienced workers Trainees/apprentices

## Trainees/apprentices Superintendents Owners Anyone....Everyone



Foundations for Safety Leadership
Safety Leaders Strengthen Jobsite Safety Climate
How well a company's policies, procedures, and practices are actually implemented on the job site.



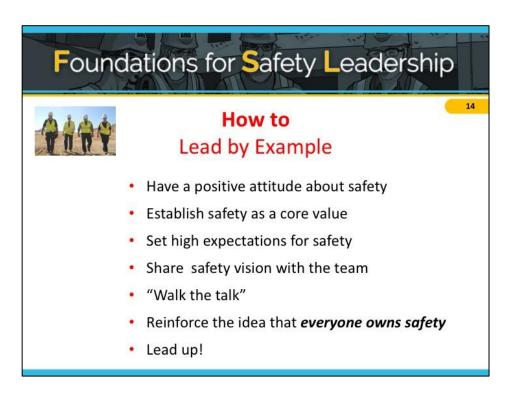




#### Safety Leadership Skills

	13
5 <i>LEADER</i> ship Skills	
Leads by example	
Engages and empowers team members	
Actively listens and practices three-way communication	
DEvelops team members through teaching, coaching, & feedback	
reedback	
Recognizes team members for a job well done  oundations for Safety Leadership	
Recognizes team members for a job well done	12
Recognizes team members for a job well done	12
Recognizes team members for a job well done  oundations for Safety Leadership	12

#### Leads by Example




#### Engages and Empowers Team Members

#### Foundations for Safety Leadership

#### How to

#### 15

#### **Engage and Empower Team Members**

- · Explain why safety is critical to getting the job done
- · Engage team members in safety decision-making
- Conduct daily morning safety huddles and joint workermanagement walk-arounds throughout the workday
- · Empower team members to
  - Report safety concerns, injuries and near misses
  - Report or fix hazards or unsafe situations




#### Actively Listens and Practices 3-Way Communication




#### Foundations for Safety Leadership



#### How to

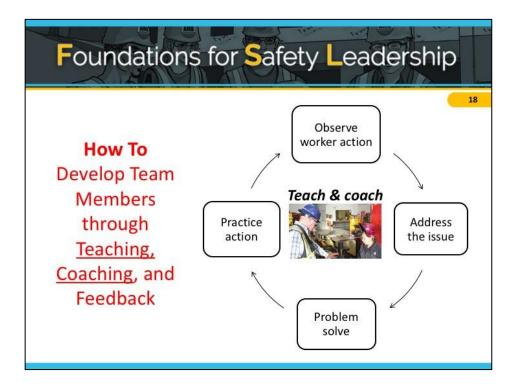
#### 17

#### Actively Listen and <u>Practice 3-way Communication</u>

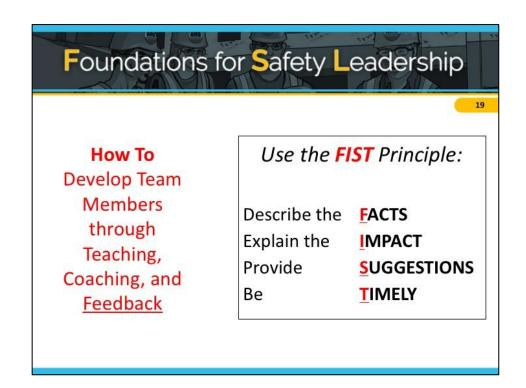
Practice 3-way communication

- Make sure you have listener's attention
- · Be direct and concise
- Ask team member to repeat message
- · Clarify any misunderstandings


#### **DE**velops Team Members through Teaching, Coaching, and Feedback



 <del> </del>	 	 

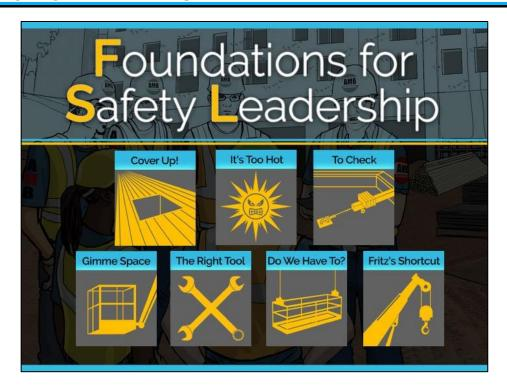



#### Recognizes Team Members for a Job Well Done

## Foundations for Safety Leadership How to Recognize Team Members for a Job Well Done

- Give recognition separately from other types of feedback
- Regularly give praise in private
- · Be specific about why you are praising the person
- Give praise publically if the person is comfortable with it


#### **Applying Leadership Skills in Real World Scenarios**







#### Construction site where all the scenarios take place



#### Leadership Skills and Action Checklist

Skills	Actions
Leads by Example	<ul> <li>Establishes safety expectations as a core value</li> <li>Shares safety vision with team members</li> <li>Demonstrates a positive attitude about safety</li> <li>Walks the Talk</li> <li>Leads up</li> </ul>
Engages and Empowers Team Members	Engages, encourages, and empowers team members to identify and act upon unsafe situations by  Reporting hazards and safety concerns Providing solutions Reporting near misses Stopping work if necessary
Actively Listens and Practices 3-way Communication	<ul> <li>Actively listens to hear what team members are saying</li> <li>Practices 3-way communication by having person repeat the message they heard</li> </ul>
DEvelops Team Members Through Teaching, Coaching, and Feedback	<ul> <li>Respectfully teaches and coaches workers</li> <li>Watches the learner fix the hazardous situation or perform the task to make sure it's done correctly</li> <li>Focuses on potential consequences rather than on the team member</li> <li>Uses the FIST principle: Facts, Impact, Suggestions, Timely</li> </ul>
Recognizes Team Members for a Job Well Done	Privately and/or publicly acknowledges team members for going above and beyond when it comes to safety

#### 1. COVER UP!

Stan – *Volt Electric* Superintendent Frank – *Volt Electric* Lead Foreman Tia – *Volt Electric* Trainee/apprentice

#### **Situation**

To perform her tasks, Tia, a trainee with Volt Electric, has to walk by a large hole in the floor where some damaged plywood needs to be replaced. Stan, Volt's superintendent, knows it's a serious fall hazard that needs to be addressed immediately. The GC has been slow to respond to safety requests, so he asks his lead foreman. Frank, to take care of it.

#### **Outcome A**

Frank tells Tia she needs to cover the hole in the floor. Tia nods and decides she'll take care of it in 15 minutes when she's done securing the electrical wire to the stud. She knows Frank hates it when one person holds up someone else's work.

Meanwhile, two drywall installers don't see the hole until the last minute when a nearby worker yells, "Stop!" which gives them just enough time to avoid it.

Frank gets word of this, goes back over to Tia, and yells at her for not covering the hole immediately. He adds that if the worker had stepped into the hole, she would have been seriously injured, or maybe worse, and points out that this isn't the first time she's ignored his instructions. Tia, feeling humiliated, apologizes and explains that she didn't realize he wanted her to drop everything.

#### **Outcome B**

Frank tells Tia she needs to cover the hole in the floor immediately because it's a serious fall hazard. He tells her to stop what she's doing, get a piece of plywood, secure it over the hole, and spray paint the word "hole" on it. He reminds her to tie off so she won't become a victim while fixing the problem.

When he's finished, he asks her to repeat his instructions to make sure they're on the same page. Tia repeats Frank's instructions word for word and Frank gives her the thumbs-up.

When she's done covering the hole, Tia thinks how glad she is Frank asked her to confirm what he wanted her to do and by when he wanted it done because there have been times when she hasn't understood exactly what other foremen she's worked with were asking her to do.

A few minutes later, when Frank comes by to thank Tia for removing the fall hazard, two drywall installers walk across the piece of plywood she just put down.

#### 2. IT'S TOO HOT, TOO HOT, TOO HOT BABY...

Franco – *AMB*, *Inc.* Foreman Emilio – *AMB*, *Inc.* Experienced worker

#### **Situation**

Late one afternoon, Franco, a foreman for AMB, notices Emilio, an experienced carpenter, pouring a jug of water over his head. Franco suspects heat exhaustion.

He shouts to Emilio that he'll be right down to walk him to the trailer where it's cool, so he can rest, get something to eat and drink, and stay inside, out of the sun, until quitting time.

Emilio responds that he's fine, except for a slight head and stomach ache. But agrees to go to the trailer.

#### **Outcome A**

After guzzling a sports drink and eating some peanuts, Emilio notices it's 2:00 and thinks if he gets back to work soon, he can finish what he was doing before the day ends. So, he leaves the trailer to go back to work.

The sweltering heat hits him as he leaves and soon he is overcome with nausea. He gets a leg cramp, his knee buckles, and he drops to the ground. Franco sees this and runs over to see if he's ok.

Emilio's wave of nausea subsides and he tells Franco not to worry, it was "just a little cramp." Franco tells Emilio his instructions were very clear to sit out the rest of the day and that he should have listened to him.

#### **Outcome B**

Franco asks Emilio to tell him exactly what he's going to do once he gets into the trailer. Emilio repeats Franco's instructions, but leaves out the part about stopping work for the day.

Franco corrects him and emphasizes that he expects him to stay and rest in the trailer until quitting time. Emilio frowns, saying it will only take him a few minutes to finish what he was doing.

Franco tells Emilio that the only job he has left to do today is to get better for tomorrow and that another crew member will be able to finish up for him. Emilio knows that Franco is doing this because he's concerned, so he explains what's left to do, and heads to the trailer.

#### 3. TO CHECK OR NOT TO CHECK...

Finn – AMB Inc. General Foreman Enzo – AMB Inc. Experienced glazier Erika – AMB Inc. Experienced glazier Scott – TJ's Roofing Site superintendent

#### Situation

It's 7 a.m. in early August. Five AMB Inc. glaziers and the foreman, Finn, are in their daily safety huddle. Finn goes over the day's tasks of installing windows from a suspended scaffold and talks about possible safety issues. When he finishes, he asks if anyone has anything else to discuss before starting work.

The workers look at each other, and Erika speaks up, saying she's concerned about tiebacks for the suspended scaffold. She'd heard TJ's Roofing is undoing them and the lifelines because they think they'll get their work done faster.

#### **Outcome A**

Finn thanks Erika for letting him know and says Ok, if there's nothing else, let's get to work. On the job, Erika inspects the suspended scaffold tiebacks and notices that one isn't secure. So she fixes it before starting work.

#### **Outcome B**

Finn is surprised and asks if anyone else heard this – or seen it happen. The workers nod and Enzo says yesterday he saw someone on a suspended scaffold that didn't have the tiebacks secured.

Finn gets angry and says to the crew that if the tiebacks aren't attached, and something compromises the scaffold, the rigging devices can move which will put us all out of work while ambulances take care of the mess.

He thanks both Erica and Enzo for paying attention to hazards and for speaking up, and says he's going to talk to the sub's supervisor immediately before any of them go on the site.

Finn, Erika, and Enzo leave and run into Scott, TJ's site supervisor. As Finn tells Scott about his crew's concerns, Scott gets defensive, exclaiming that he and his crew always put safety first! Although he also admits he's getting pressure from the owner because there's another job starting next week.

In a raised voice, Finn says to Scott that he's putting workers' lives at risk, and that he won't stand for it. He tells Scott that until he calls his crew together and tells them directly that they should never disconnect any suspended scaffold tieback or lifeline, he won't allow his workers to go on site which will not only delay TJ's work on this project, but also the one starting next week.

Scott glares at Finn but then gathers his workers and tells them never to untie any suspended scaffold tiebacks and or lifelines. He goes on to say that if they find any unsecured connections they must let him know so he can make sure the problem is immediately fixed.

#### 4. GIMME SOME SPACE...

Simon – Burnett Superintendent Freddy – Burnett Insulation Foreman Eli – Burnett Insulation Experienced worker Ted – Burnett Insulation Trainee/apprentice

#### Situation

Simon, the superintendent for Burnett Insulation, checks on his crew, asks them how it's going and if they need anything to complete their work. No one comments at first, until the trainee/apprentice, Ted, says that everything is fine. Simon notices the other workers aren't looking at him.

#### **Outcome A**

Simon disregards the lack of eye contact and turns to leave, saying ok, and asks them to let him know if they need anything.

#### **Outcome B**

Rather than taking Ted's word for it, Simon asks the crew to walk him through their plans for the day, including any safety issues that might come up.

Fred, Burnett's foreman, says they're supposed to insulate the copper pipes in the ceiling. But, because the pipes are in a tight space close to electrical wires, they can't set-up their ladder correctly and will have work in awkward positions.

Simon thanks the crew for identifying the problems <u>ahead of time</u>, rather than starting work and getting in a bind. He agrees that the last thing they want do is damage the wiring and delay the project. And he's sure no one wants any more back strains.

Simon's positive response encourages Eli to chime in, saying that they found a few places they could get in opposite the pipes, but they can't figure out how to reach most of the other spots.

Simon asks them to think about other types of equipment that might work better than a ladder. The crew suggests a scissor lift, an articulating boom, or a one-man vertical lift. Simon comments they are all great ideas but the best one is a one-man lift because it will fit the space, they can take all their materials with them and they won't have to bend and twist to get the work done.

He tells them that there's one on the first floor and asks Ted to get it. He then turns to Fred and asks him to write up a short paragraph on their plan and put it in the JHA binder in case they're in the same situation again.

#### 5. THE RIGHT TOOL FOR THE RIGHT JOB

Felicia – AMB Foreman & Co-Owner Eric – AMB Experienced worker Tyler – AMB Trainee/apprentice

#### Situation

Felicia, foreman and co-owner of *AMB Inc.* sees Eric, an experienced carpenter, using an open-ended wrench to tighten bolts on a ledger board above the delivery door opening where they will install an awning. As company owner, she knows she plays a key role in reducing jobsite risks. So, she decides to ask Eric why he's not using a tool that would be less likely to slip, like a ratchet or box wrench.

Eric agrees with Felicia that either one of those tools would be safer, but says the wrench was close by and he just wants to finish up and move on. Felicia raises her voice slightly, saying that at AMB safety is our number one value and that Eric needs to find and use the right tool to finish the job.

Eric goes to the gang box, doesn't see a ratchet or box wrench, and decides to continue using the open-ended wrench.

#### **Outcome A**

Tyler, a trainee at AMB, overhears Felicia speaking with Eric and mutters to himself that Eric always talks about working safely, but it looks like he doesn't really mean it.

#### **Outcome B**

Tyler sees that Eric is still using the wrench but he isn't comfortable challenging him. He then remembers seeing a ratchet on the ground. So he goes to get it.

He hands the ratchet to Eric and asks if it's what he was looking for. Eric thanks him. Tyler grins, says it was no problem and that he'd hate to see Eric bust up his pretty face with that open-ended wrench. Felicia happens to see their interaction.

Later, Felicia thanks Tyler for his extra effort and asks if it would be ok if she mentions it at the next safety huddle. Tyler says he'd prefer to not be singled out, but is glad to know that she appreciates what he did and thinks Eric does too, although he might not say so!

Felicia agrees she won't mention it, but says that she will speak with Eric and tell him that now on she expects him to take his role as a safety leader seriously which includes leading by example.

#### 6. DO WE HAVE TO??

Floyd – Painting Perfection Foreman Ed – Painting Perfection Experienced worker Tom – Painting Perfection Trainee/apprentice Tina - Painting Perfection Trainee/apprentice

#### **Situation**

Floyd, foreman for Painting Perfection, sees Ed, an experienced painter, along with trainees Tom and Tina, starting to load their materials onto the suspended scaffold. Floyd asks Ed if they've inspected the rigging on the roof to make sure the scaffold is secure.

Ed snaps back, saying they'd checked it this morning and were only gone 45 minutes. Tom chimes in, saying he's sure the rigging is fine, adding that it's probably 120 degrees on the roof!

#### **Outcome A**

Floyd shrugs, saying one check in the morning is probably okay. Ed tells Tom and Tina to hurry and finish loading the materials so maybe they can knock off a little early.

They finish loading the scaffold with enough supplies so they won't have to come down and get more. But at four feet off the ground, one of the riggings on the roof gives way causing the scaffold to tip – taking them and their materials with it. Fortunately, no one is hurt, but it will cost the company both time and money, making Floyd and the CEO very unhappy.

#### **Outcome B**

Tom and Ed's reaction makes Floyd wonder if they actually know how to inspect rigging and make needed corrections. Or worse, maybe they think it's okay to cut corners. He tells them that even though it's hot on the roof, the scaffold rigging is what's keeping them from falling and it must be checked! Ed groans when Floyd tells him to get Tom and Tina so all of them can go up to the roof. They all groan when he asks them to come with him to the roof.

On the roof, Floyd asks them to check the rigging. After a minute or so, Ed admits that they're not 100% sure what to look for because they've always trusted others to check.

Rather than being mad, Floyd thanks him for being honest. He then carefully goes over all the OSHA rules and manufacturer's recommendations for for securing a suspended scaffold. When he's done, he asks them to take turns repeating the rules and demonstrating how to inspect the rigging.

As they leave the roof, Floyd tells them again how much he appreciates them for not pretending to know how to do something, particularly when it could have such serious safety consequences. Then, Floyd is surprised when Tina thanks him for recognizing their value as team members and for letting them know.

#### 7. FRITZ TAKES A SHORTCUT

Fritz – *Mighty Mechanical* Foreman Elliot – *Mighty Mechanical* Experienced worker

#### Situation

The crane operator gave Fritz, Mighty Mechanical's foreman the wire rope slings and shackles they will need to lift 2 HVAC units to the roof and Fritz gave them to Elliot an experienced worker.

While inspecting the equipment, Elliot notices that one sling is severely kinked and a shackle is damaged. So he tells Fritz they should ask the crane operator for replacements.

Fritz knows that getting replacements would take hours and earlier he caught hell from the GC about the tight timeline. So he tells Elliot to go with what they have.

Elliot tells Fritz that he is not comfortable with the decision to proceed with the current rigging equipment because it will create a really unsafe situation. Fritz reminds him that as his foreman Elliot just needs to do what he says.

As one of the units is lifted, the kinked sling abruptly stretches, one end of the unit drops 6 inches, and the damaged shackle breaks open causing the unit to fall to the ground severely damaging it and nearly crushing a worker.

#### **Outcome A**

Later, Fritz tells Elliot not to mention the damaged rigging equipment to anyone. Elliot is angry about Fritz's request, but he wants to keep his job.

#### **Outcome B**

Later, Fritz tells Elliot he was right to question his decision and says he did it because the GC has been pressuring him. But if that worker had been crushed because of his bad decision he couldn't have lived with himself.

Fritz calls for a safety stand-down. He repeats to the crew what he told Elliot adding that from now on he's going to hold a daily safety huddle to discuss the day's tasks and how to eliminate hazards that may come-up.

He says he has learned the hard way to listen to his crew's safety concerns and expects everyone to report unsafe situations. Fritz ends by saying that he doesn't want to lose any of them due to poor decisions, pride or ego ... some of the bad behaviors he displayed today.

### Foundations for Safety Leadership

134

#### **Takeaways**

- It takes COURAGE to be a leader
- It takes COURAGE to speak up
- These skills can easily be inserted into the daily workflow and productivity will not be effected.
- Leaders...
  - Lead by example
  - Engage and empower team member
  - Actively listen and Practice 3-way communication
  - Develop team members by teaching, coaching, and knowing how to give constructive feedback
  - Recognize team members
- Leaders improve SAFETY CLIMATE AND SAFETY OUTCOMES